Table 1. STIs among residents, October, 2021. Female syphilis cases include patients assigned as female at birth.

	2021		2020	
	month	YTD	month	YTD
Gonorrhea	539	4,242	380	3,389
Male rectal gonorrhea	210	1,441	103	966
Chlamydia	531	5,059	460	4,829
Male rectal chlamydia	183	1,498	118	1329
Syphilis (adult total)	140	1629	167	1409
Primary & secondary	26	347	46	452
Early latent	74	690	64	613
Unknown latent	12	213	25	158
Late latent	28	379	32	186
Neurosyphilis	2	19	2	15
Congenital syphilis	0	1	0	4
Female syphilis	13	160	15	143

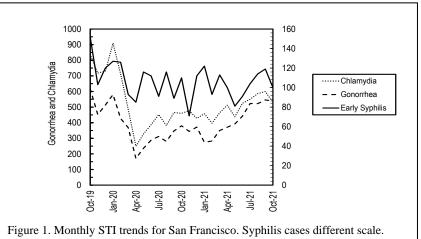


Table 2. Selected STI cases and rates for San Francisco by age and race/ethnicity, 2021 through October only. Rates equal cases per 100,000 residents per year based on 2010 US Census Data.

	(All races)		Asian/PI		African American		Hispanic		White	
	cases	rate	cases	rate	cases	rate	cases	rate	cases	rate
All ages										
Chlamydia	5,059	753.9	556	251.1	592	1,518.6	849	836.6	1,322	470.1
Gonorrhea	4,242	632.2	395	178.4	567	1,454.4	783	771.6	1,547	550.1
Early syphilis	1,037	154.5	122	55.1	122	313.0	248	244.4	405	144.0
Under 20 yrs										
Chlamydia	368	794.3	27	146.3	91	2,321.9	63	597.5	32	313.2
Gonorrhea	97	209.4	8	43.4	28	714.4	15	142.3	11	107.7
Early syphilis	4	8.6	0	0.0	0	0.0	3	28.5	0	0.0

Table 3. HIV testing among City Clinic patients, October, 2021.

	2021		2020	
	month	YTD	month	YTD
Tests	331	2,788	227	2,269
Antibody positive	5	30	1	32
Acute HIV infection	1	5	0	1

Note: All statistics are provisional until the annual report is released for the year. Morbidity is based on date of diagnosis. Totals for past months may change due to delays in reporting from labs and providers.

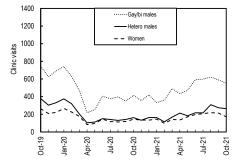


Figure 2. City Clinic visits by gender and orientation.

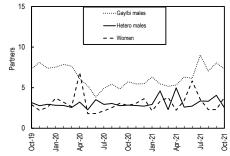


Figure 3. Average number of recent\* sex partners for City Clinic visits by gender and sexual orientation. \*Recall period is 3 months.

## STI Clinical Update webinar slides and recording now on SF City Clinic website

The 2021 STI Clinical Update webinar was hosted jointly by San Francisco City Clinic (SFDPH) and the California Prevention Training Center on November 4th, 2021. While traditionally held in person, this year's event was offered virtually for the first time.

The morning started off with SF STD Controller and City Clinic Medical Director, Stephanie Cohen, MD, highlighting important HIV and STI trends over the past year. She emphasized the impact of COVID-19 on HIV and STI screening, prevention and epidemiology and got us all thinking about innovations and opportunities in HIV and STI prevention. Next, Kelly Johnson, MD presented an in-depth, yet succinct, introduction to syphilis that generated many audience questions. Ina Park, MD then brought us up to speed on the updated CDC STI Treatment Guidelines released in July 2021. During this case-based talk, Dr. Park emphasized changes in the management of trichomoniasis and Mycoplasma genitalium, as well as reviewing updates to the five P's of taking a sexual history, STI screening recommendations, and expedited partner therapy. The day's session was concluded with a lively case panel moderated by Oliver Bacon, MD. The panel members discussed their approach to several challenging cases, including: proctitis, ocular syphilis, PrEP, and interpreting syphilis serologies.

For those who were not able to attend or want to review the talks, you can find the slides and a link to the live recording (3.5 hours total) on the SF City Clinic website: https://www.sfcityclinic.org/providers/updates-alerts.